





Consultation

- Chief Complaint
- History & Physical-
 - HSV infection, Isotretinoin use in the last 6 mos, smoking history, UV exposure history
 - Scars, dyschromias, rhytids, skin phonotype i.e thickness,pore size, sebaceous secretions, acne history and scarring, actinic/ photodamage
- Indications
- Contraindications
- Procedure
- Post op Care





INDICATIONS

• Face

- Lifting/ tightening
- Rhytids
- Pores
- Acne scar/ acne
- Scars
- Skin
 Rejuvenation(Whitening, Tightening, Gloss)

• Body

- Stretch marks/ striae
- Scars



Contraindication

- Active Skin Infection
- Autoimmune disease
- Poorly controlled Diabetics
- Keloid formers
- Pregnancy
- Skin Cancers



Patient Skin Preparation

- Cetaphil Soap wash
- Chlorhexidine gluconatedisinfectant
- Anesthesia- Topical vs Blocks
- Warm 0.9% NaCl saline Wash




• Treatment



Topical Anesthesia (#1)

- Benzocaine/Lidocaine/Tetracaine 20/8/8%
 - 30 minute application
 - Quick to apply
 - More bruising- vasodilation
 - Great for low settings and younger patients





Topical Anesthesia (#2)

- 10% TCA peel- max 2 minutes
 - 0.9% NaCl saline wipe
 - Sodium Bicarb (optional)
- Lidocaine with adrenaline for 30 min
 - Good Analgesia
 - Less Bruising
 - Skin Prep
 - Better for more damaged skin

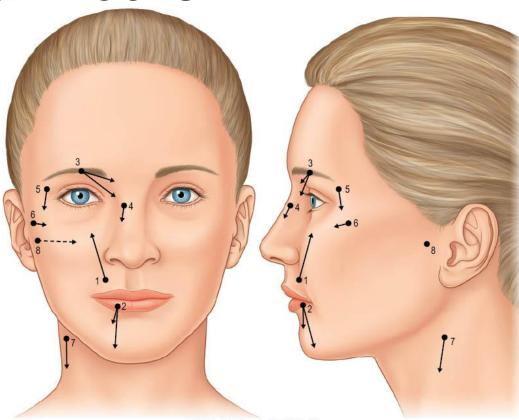




Facial Blocks

- 1. Infraorbital N.
- 2. Mental N.
- 3. Supraorbital/Supratrochlear N.
- 4. Dorsal Nasal N.
- 5. Zygomaticotemporal N.
- 6. Zygomaticofacial N.
- 7. Greater Auricular N.
- 8. Trigeminal N (V3).

Lidocaine 1-2% with or without epi Max dose: - epi: 4.5mg/kg (300mg) + epi: 7mg/kg (500gm)



© 2009 Elsevier Ltd. Aston et al: Aesthetic Plastic Surgery.



Treatment Setting



Depth Setting Power Setting Direction of Procedure



Depth Guage

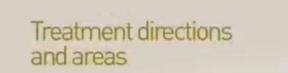
Depths are Adjustable in 4 different levels



Needle Depth	Body insertion depth	In body RF Range	Application
0.5mm	0.4mm	0.3mm~0.9mm	Rejuvenation, Tightening, Pores, Acne
0.8mm	0.6mm		
1.5mm	1.2mm	0.9mm~1.5mm	Light Scars
2.0mm	1.8mm	1.3mm~2.1mm	Deep Scars, Lifting



Depth Gauge





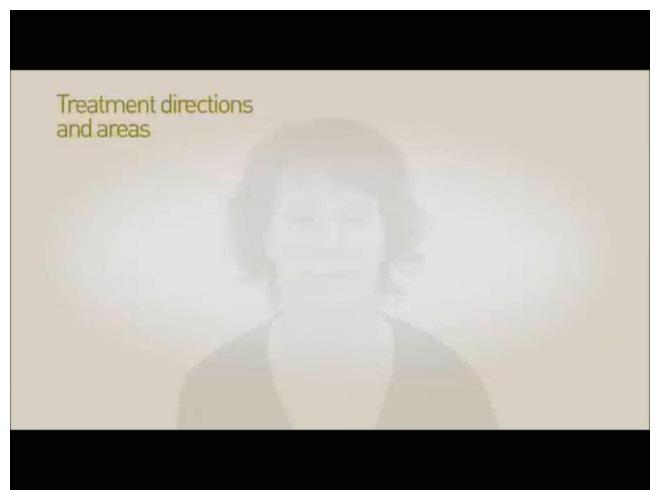
Power Level

- Superficial Rhytids, skin rejuvenation/ tightening
 - Level 1,2,3
- Scars, Acne Scars, Deep Striae
 - level 4,5,6



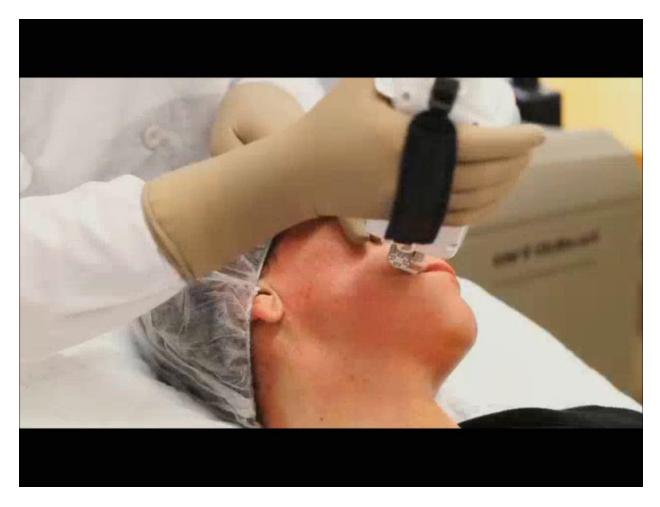


Treatment Direction





Treatment





Post Treatment





After treatment

Before Treatment



Post Op Care

- Hydro intense mask immediately after procedure and before bedtime
- Moisturizor cream with SPF daily
- Consider systemic antibiotics for active acne
- Consider anti-Virals for Herpetic prophylaxis
- Makeup after 24 hours
- Skin care Regimen





Clinical Cases





Case 1 Facial Tightening



Case 2 Facial Tightening



Case 3 Secondary Facelift and INTRAcel



Case 4



Case 5



Case 6



Thank You